

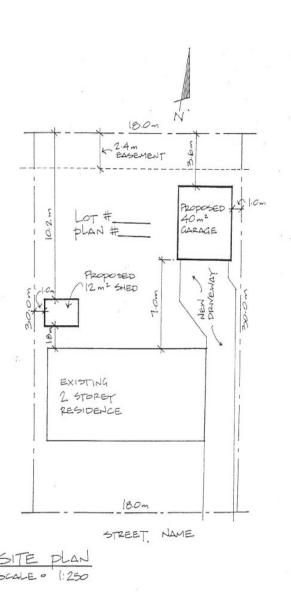




TOWNSHIP OF ALFRED AND PLANTAGENET 205 OLD HIGHWAY 17, P.O. BOX 350 PLANTAGENET ON. K0B 1L0 T: (613)673-4797 FAX: (613)673-4812

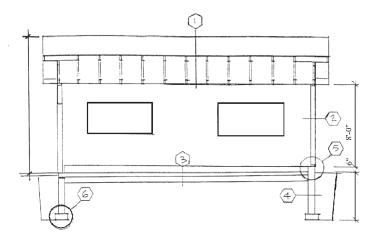
Site Plan: Drawing to include

- Lot lines including dimensions
- Location of proposed accessory buildings dimensioned to other buildings and lot lines
- Indicate any changes to grading (grading approval may be required)
- Lot area, main building area, and all other accessory building's area
- Municipal address



Required Drawings

Two complete sets of plans that are legible and drawn to conventional scale are required to be submitted with the Building Permit Application Form



Cross section Scale = 1/4 = 1'0"

Construction Notes

- 1. Roof
- Asphalt Shingles
- 1/2" plywood sheathing with H clips
- Pre-fab trusses at 24" o/c
- 2. Exterior wall
- Vinyl siding
- Air barrier
- 1/2" plywood sheathing
- 2X4 studs @ 16" o/c

3. Floor

- Concrete floor slab
- 3" thick, 3600 PSI with 5-8% air entrainment
- 6" crushed stone

4. Foundation wall

8" poured concrete

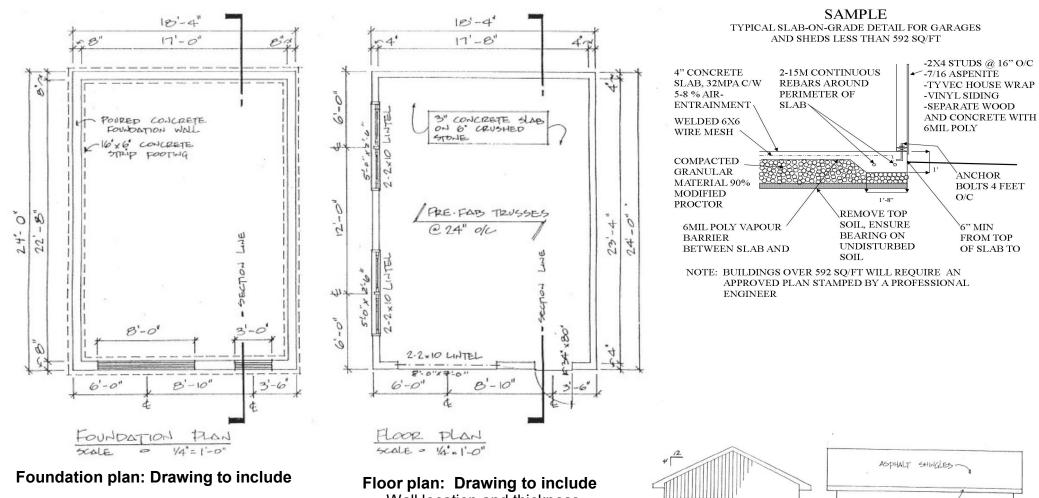
5. Anchorage

.

- 1/2 Diameter anchor bolts 6' o/c
- 6. Footing
- 8"X24" continuous concrete strip footing

Cross section to include:

- Foundation construction and depth
- Floor construction
- Wall construction including stud height
- Roof construction including roof pitch
- Height from grade to roof peak

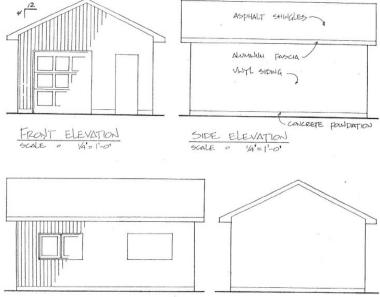


- Footings and foundation walls
- Floor construction

- Wall location and thickness
- Window and door locations including sizes and lintels
- Roof construction including beams, rafters, joists or trusses and direction.

Elevations: Drawing to include

The general appearance of the accessory building from all four sides, indicate windows, doors and indicate exterior wall finish (e.g. siding)



SIDE ELEVATION

REAR ELEVATION